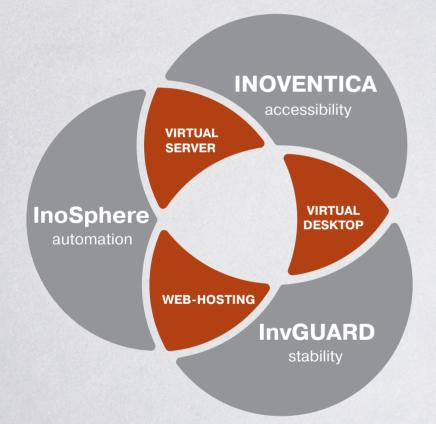
GROUP STRUCTURE

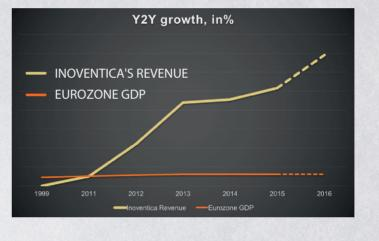
THE TEAM



Fulfill your ICT wishes with INOVENTICA!



Financial index



Customers

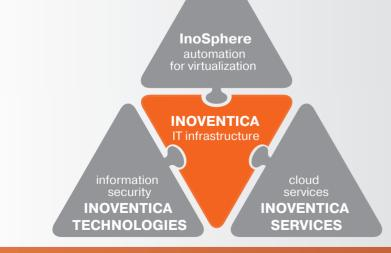


4 COMPONENTS OF SUCCESS

OPPORTUNITIES FOR COOPERATION



PARTNERSHIP



- JV for new markets
- Mutual investments for new technologies and products
- Mutual R&D



- · National / international leased-lines telecom services
- DC services
- · IaaS, SaaS, DaaS, PaaS, SECaaS
- invGUARD cyberattacks prevention system
- InoSphere automation for virtualized IT-infrastructure

Hewlett Packard Enterprise









INOVENTICA IN FIGURES



17+ years on the market
20+ Tbit/s leased-lines capacity sold
28+ invGUARD cyberattack prevention system installations
3+ InoSphere Cloud Services management platform installations
250% average Y2Y revenue growth (2011-2015)
50% EBITDA margin (2015)



13 000 + km of own fiber optic network
6 Tbit/s node-to-node bandwidth capacity
6 data centers (own and leased)
13 PFLOPS of computing performance
122 PB of storage volume

1000+

corporate customers (B2B)

48

national and international carriers (**B2O**)

5000+ end-users (B2C)



INOVENTICA® Since 1999





INOVENTICA – THE PLACE WHERE IT INNOVATIONS LIVE